# Artificial Neural Networks Application to Predict Type of Pregnancy in Women Equal or Greater Than 35 Years of Age

Sedigheh Nouhjah Health Research Institute, Diabetes Research Center, Ahvaz Jundishapur University of Medical Sciences, Ahvaz,Iran. Email: s\_nouhjah {at} yahoo.com

Abstract- Few studies focused on unwanted pregnancy and predictive factors in the late age of reproduction. This study applied feed-forward neural network algorithm with ten-sigmoid function in a hidden and an output layer with 150 neurons to develop a predictive model for type of pregnancy. Data of 1404 women in Khuzestan province of Iran in age 35 or more were collected and eight attributes were selected. The model was developed in MATLAB. The results of this classification task showed about 82 % accuracy, 76% specificity and 56% sensitivity. The model had an area under the curve of 0.67 (95% CI: 0.64-0.70) to predict unwanted pregnancy for the optimum cut point. The model creates an opportunity to discriminate type of pregnancy with 80% accuracy whether or not an individual is going to experience an unwanted pregnancy. This might be a criterion to find risky cases for unwanted pregnancy and then to select appropriate interventions for risky cases to prevent unwanted pregnancy occurrence.

Keywords-artificial neural network; Iran; Prediction; unwanted pregnancy

# I. INTRODUCTION

In spite of decrease the total fertility rate in Iran over the recent years, high prevalence of unwanted pregnancy have been yet reported [1]. Negative consequences of unwanted pregnancy, particularly affecting social, economic and health situations are well documented through various studies conducted in different places of the world [2].

Unhealthy behaviors are associated with unwanted pregnancy, particularly in countries such as Iran, where abortion is constricted except for therapeutic purposes during first four months of pregnancy if the fetus is physically or mentally handicapped or if the life of the mother is in danger [3].

Sharareh R. Niakan Kalhori Department of Public Health , School of Health, Ahvaz Jundishapur University of Medical Sciences, Ahvaz, Iran.

More than 30% of the pregnancies in women aged 35 and older are unwanted. 29% of pregnancies were unintended among women aged 35 to 39 and this is 38% for women over age 40[4]. In another report, women ages greater than or equal 35 years were twice as likely to experience an unintended pregnancy in comparison with the younger age group who had an unwanted pregnancy resulting in birth [5]. About 60% of unintended pregnancy in women ages 35-39 years ending in abortion [6]. Women ages 40 or older have higher rates of induced abortion [7].

Unwanted pregnancies are associated with increased maternal mortality and morbidity, particularly among women in developing countries.Women aged 35-39 in comparison to 25-29 age group have 2 times higher ratio of pregnancy-related mortality; this ratio increases for women aged 40 and older to five times[4].Older maternal age also is associated with increased risk of medical condition such as pregnancy induced hypertension and gestational diabetes [8].Higher risk of congenital abnormalities, spontaneous abortion and still birth is associated with advanced maternal age [7].Greater concern for health and doubts about risk of pregnancy is common in this age group[9]. Additionally, in this age group, in comparison to women aged 20-24, women are more than 3 times more likely to forget the use of contraception. Additionally, inonuse is report, d in about 15% of women aged 35-3, and 20% of women aged 40-44[4, 7].

There are different modeling techniques to predict an outcome through using historical data to estimate the parameters of a model; it then delivers the resulting exactly specified model to the new case for use in prediction and classification [10]. Having considered the strengths and limitations of each method, the one which outperforms other under the given conditions is chosen leading to a significant solution for a given application problem [11]. Artificial neural networks (ANN) are one of those methods newly formed from the interaction of computer science, information science and medicine. It has been applied in International Journal of Computer and Information Technology (ISSN: 2279 – 0764) Volume 03 – Issue 01, January 2014

medical sciences for prediction and classification of outcome, where regression models and other traditional statistical techniques have faced several limitations[12-14]. Because of the ANN intelligent structure and flexibility, they are competitors for traditional statistical modeling due to their power to "learn" mathematical relationships between a series of input (independent variable, predictor )and the corresponding output (dependent variable, outcome). This is achieved by "training" the network with a training dataset consisting of predictor variables and the known or associated outcomes. Therefore, they can implicitly detect complex nonlinear relationships between independent and dependent variables [10]. If significant amounts of nonlinearity exist between the predictor variables and the corresponding outcomes in a training dataset, then the network will automatically adjust the connection weights in its structure to reflect these nonlinearities. The predictor variables in a neural network, usually undergo a nonlinear transformation at each hidden and output node, and thus, a neural network can potentially model much more complex nonlinear relationships than a logistic regression model [15]. Hence, neural networks are advanced in theory and application able of transmitting information from the input to the output layer in a unidirectional manner and must be trained to make discriminate analyses.Having considered the high prevalence of unwanted pregnancy and its multifactornature along with complicated relationships, it requires a powerful technique to enable to tackle complex situations; neural network might handle this properly as an intelligent method. This study is aimed to develop a model to detect high risk cases for unwanted pregnancy leading to prevent its destructive consequences such as induced abortion and other threats for child and maternal health.

### II. RESEARCH METHODOLOGY

### A. Subjects and Data

We analyzed the data from1404 married women (35 years or older) attending health centers of 4 cities of Khuzestan province, Iran within 2010-2011. Required data were collected. Table1.Presents incorporated variations in more details as well as every of selected attributes' correlation status with the dependent variable (unwanted pregnancy). In order to avoid the problems related to missing values, subjects with missing elements in their variables were ignored.

Table1.Variables based on type of pregnancy

Variab le	Туре	Description	Type of p *W N (%)	**UW N (%)	P valu e
Femal e	Predic tors	Level of education including:	132(75. 4%)	43(24.6 %) 65	0.00 03

educati		illiterate	215(76.	(23.2%)	
on		Primary	8%)	71(24.8	
OII		-	,		
		school	215(75.	%)	
		Guidance	2%)	76(20.0	
		School	304	%)	
			(80%)	32(12.5	
		High School	224(87.	)	
				)	
		University	5%)		
		The	227	129	
		women's age	(68.4%)	(31.6%)	
		of getting	535	133	
marria		married:	(80.1%)		< 0.0
ge age			`` '	(19.9%)	01
0 0		<18	292	28	
		18-24	(91.3%)	(8.8%)	
		=>25			
		The history		90(33.6	
		of abortion:	178(66.	%)	
abortio				· ·	< 0.0
n		Yes	4%)	197(17.	01
		No	912(82.	8)	01
			8%)		
		BMI equal			
			261/72	06/06.0	
		or more than	261(73.	96(26.9	0.00
obesity		30:	1%)	%)	1
		Yes	829(81.	191(18.	1
		No	3%0	7%)	
		Number of	2700	1707	
			01/06.0	2(2,00())	
		pregnancy:	91(96.8	3(3.2%)	
		1	%)	22(6.8	
		2	301(27.	%)	
		3	6%)	46(13.4	
		4	297(86.	%)	
• 1				· ·	< 0.0
gravid		5	6%)	63(25.0	01
		$\geq 6$	189(75	%)	01
			%)	70(42.4	
			95(57.6	%)	
				· ·	
			%)	83(41.5	
			117(58.	%)	
			5%)		
		City that			
		under	416(81.	95(18.6	
		studied	4%)		
			· · · ·	%)	
		women	149(75.	49(24.7	
aiter		lived:	3%)	%)	< 0.0
city		Dezful	271(93.	19(6.6	01
		Khoramshah	4%)	%)	
			,		
		r	254(62.	124(32.	
		Izeh	7%)	8%)	
		Ahvaz			
		Type of			
		contraceptio	467(82.	96(17.1	0.00
		n the woman			
			9)	)	4
		has used:			
		Less	623(76.	191(23.	
		effective	5)	5)	
metho		method	· ·	· ·	
d		(Natural,			
u					
		Rhythm and			
		condom)			
		Effective			
		methods(hor			
		monal, IUD			
1					
		and surgery)			
		I T / I /	anev		
Unwan	respon	Intend to pregr	ianc y		
Unwan ted	respon se	Intend to pregr	lancy		
ted	-	Intend to pregr	lancy		
ted Pregna	-	Intend to pregr	lancy		
ted Pregna ncy	se	ancy, **UW			

International Journal of Computer and Information Technology (ISSN: 2279 – 0764) Volume 03 – Issue 01, January 2014

	Number of instances	Sensitivity (%)	Specificity (%)	Model accuracy (%)	Area Under Curve (95% CI)
Training set	984 (70%)	50.6%	77.1%	82.7%	0.64
Testing set	210 (15%)	52.2%	75.0%	77.3%	0.59
Validation set	210 (15%)	62.2%	72%	81%	0.63
Total model	1404 (100%)	53.6%	76%	81.6%	0.67

Table 2.Number of instances, value of model accuracy, sensitivity and specificity using training, testing and validation sets

### **B.Artificial Neural Networks**

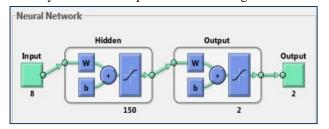
Artificial Neural Network (ANN) is biologically inspired analytical approach which is able of modeling complex nonlinear functions. It is a set of connected input/output units where every connection has a weight related with it. A neural network includes an input layer, an output layer, and one or more hidden layers. Neural networks have hidden layers with arbitrary number of nodes, which ease regulating the weight of each node to satisfy the input and output relationship.Adjusting the weights is the core phase of learning for predicting the correct class label of available input tuples through iterative learning [10].

Suppose we intend to classify an individual as being wanted or unwanted pregnancy on the selected features (predictors of table 1.) After correlation analysis, we have used 1404 examples for which we have 8 items of variables and the correct classification as being unwontedly pregnant or not.

To create the network, we used a pattern recognition network, which is a feed-forward network with tan-sigmoid transfer functions in both the hidden layer and the output layer. 150 neurons in one hidden layer were applied and the network has two output neurons, which represent a category of unwanted pregnancy occurrence. Figure1 shows the structure of the developed neural network with eight inputs, one hidden layer with 150 neurons, one output layer and finally the outputs which could be either 0 or 1 presenting not unwanted pregnancy or its occurrence respectively.

# Figure 1: The schematic view of constructing neural network with 8 inputs, a hidden layer with 150 neurons and two outputs.

To train the network, the pattern recognition uses scaled conjugate Gradient algorithm for training. The application is randomly divided the input vectors and target vectors into



three sets: 70% is used for training, 15% is used to validate that the network is generalizing and to stop training before overheating, and 15% is used as a completely independent test of network generalization.

### C.Performance Evaluation

To calculated model fitness, model accuracy, and overall accuracy the confusion matrices can help. Values of sensitivity and specificity for unwanted pregnancy: Sensitivity = (predicted as unwanted|unwanted)

Specificity = (predicted as wanted |wanted)

Overall accuracy = correctly classified cases/ total

Model fitness is calculated by using a training set while model accuracy is calculated though applying a testing set. Model accuracy is much more important to check the model quality as it is calculated by using totally independent data which have not been used to develop the model.

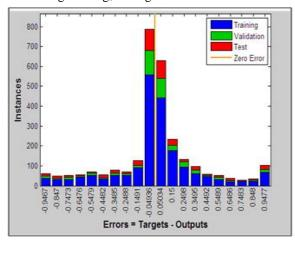
Area under the curve is the plotted values of probability of true positive and probability of false positive as the decision threshold is varied is called a Receiver Operating Characteristic (ROC) curve. The mean of squared error which is the error of the real target vector

### III. RESULTS

in our data set and the predicted outcome defined by developed model has been also considered in this study.

Table 2 presents considered measurements to assess the model accuracy and reliability. Sensitivity and specificity in addition to model accuracy percentage for train, test and validation set have been addressed separately. Model fitness which is the model accuracy through applying a training set is 82.7%. Value of model accuracy which is obtained through applying independent dataset not have been used to build the model is 77.3%. 81% model accuracy through using a validation set proves no overfeeding occurrence as it is close with total accuracy (81.6%). Total model accuracy of 82% shows the ability of our model to classify the cases relatively accurate. There is such a midway level of

sensitivity (53%) addressing the model's ability to find cases who at the risk of unwanted pregnancy; however, the model performs better to detect women who intend to become pregnant as the level of specificity is about 76%. The value of AUC also proves the middling performance of the model with 0.67 (95%CI: 0.64–0.70). The result of the Means of squared error shows the lower error value for test set which is an independent external data set. The distribution for this error has been shown in figure 3. It has almost a normal distribution mainly close to zero for three sets including training, testing and validations.



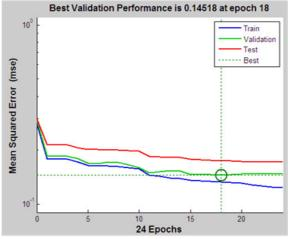
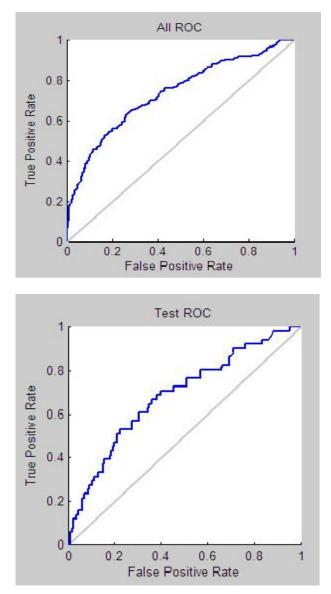


Fig2. Receiver operating characteristic (ROC) curves of model developed by testing set (down) and training set (up) plotted sensitivities and (1- specificity ) to predict unwanted pregnancy.sets where the best performance with the lowest level of error is happened at  $18^{th}$  epochs.

Meanwhile, the three model behavior over the training process toward error reduction has been depicted in figure3 approve the crucial success to develop an accurate model without everfittingoccurred in the optimum epoch of 18. Furthermore, decreasing trend of errors over the epochs for three



Applied sets verifies no overfeeding case for this model (figure 3).

Fig3. Mean Squared Error which is calculated through target subtracted outputs predicted by model ranging from - 1 to 1. As shown main value of instances have error close to zero and the distribution of error looks normal for all their sets: training, testing and validation set (up). The figure on the right point out the decreasing trend of errors for models developed through all tree set including training, testing and validation sets where the best performance with the lowest level of error is happening in 18th epochs.

## IV. DISSCUSSION

In spite of the reduction of fecundity in the later years of reproduction, rate of unwanted pregnancy among women aged 35 or older is high [16] .About thirty percent of the pregnancies in women equal or greater than 35 years are unwanted [17]. Relationship between increasing maternal age and poor pregnancy outcomes including spontaneous abortion, prenatal mortality, chromosomal abnormalities and stillbirth is reported in several studies [18-20].In Iran, there are big populations of women, who are equal or greater than 35 years of age using unsafe contraception methods and might be under the exposure of unintended pregnancy. Because of the rapidly increasing prevalence of unwanted pregnancy, detecting risky women for this condition is very important [2,3]. However, they are distributed in Iran as a huge country and spotting those risky cases for unwanted pregnancy in order to give them proper supervision and support is very difficult; thus, we need a screening tool to find high risk cases.

NNs can be used as a high-sensitive and non-invasive initial screening and educational tool for control of unwanted pregnancy. This assessment tool can efficiently discriminate wanted and unwanted pregnancies which significantly improve the level of women's health. Neural network's ability of detecting underlying interactions between independent and dependent variables, as well as the nonlinear relationship among applied attributions has made an opportunity to develop a predictive model which classifies wanted and unwanted pregnancy.

Although ANN has been explored in many areas of medicine, including Nephrology, microbiology, radiology and neurology [14-21];we are unaware of their use in predicting the risk of unwanted pregnancy in women aged greater than 35. In the only study conducted by Saadathashemiand colleagues (2005) pregnancy type has been predicted for 4000 women in all fertility ages; the sensitivity and specificity of developmental model by applying ANN are reported as %87 and %92 respectively [13]. This high level sensitivity might be due to more samples and more unwanted cases in response variable. However, our work is the first study, which has focused on unwanted pregnancy in women aged 35 years or more along with exploiting the capability of neural network rather than common statistical modeling approaches simultaneously.

The valid ANN predictive model may play a crucial role in public health point of view as it can be embedded in computerized medical decision support systems in which, through simple yes or no questions provides a feasible approach to screen risky women for unwanted pregnancy after being fed by demographic, clinical and lifestyle data as system inputs. Final results which are system outputs will help healthcare practitioners to quickly determine the individual's risk of unwanted pregnancy. Furthermore, this study examined the feasibility of the predictors in forecasting unwanted pregnancy among women aged greater than 35. The findings, based on the training dataset revealed seven common parameters significantly associated with unwanted pregnancy, including marriage age, contraception method, educational level, abortion history, obesity, gravid, city of residency. These predictors are readily accessible through routinely collected data in general practice or from general survey.

Although, this is the first study to develop and evaluate the feasibility of the ANN model to predict individual's risk of unwanted pregnancy in women (age equal or more than 35), study limitations should be noted. This work came across with a midway sensitivity, which might be because of a limited number of records; nonetheless, still such a model may be suitable for selecting high risk individuals in research studies, or increasing the pretest probability for other screening strategies. To achieve greater value of sensitivity and much more accurate model, more records of historical data related to unwanted pregnant cases are needed. Moreover, evaluations of the driving models were based on a cross-sectional survey without a longer followup period. The samples were restricted geographically and ethnically, consisting of women who attended at public health centers during the study period and may not be the genuine representative of the women population in this age group. Last but not least, the number of unwanted pregnancy cases was limited in comparison to wanting cases; this made our data base imbalanced which was because of limited samples in total.

Despite of these limitations, the results, combine multiple risk factors, and the prediction approach was reliable and effective to screen unwanted pregnancy event in women  $(age \ge 35)$  and this model can be used to screen unwanted pregnancy using routinely collected data in general practice. This will help healthcare practitioners to evaluate the risks of their patients quickly, inexpensively, and noninvasively through allowing targeted screening to take health interventions such as follow up and education more precisely.

### REFERENCES

[1] M.J.Abbasi-Shavazi, M. Hosseini- Chavoshi, B. Delaware. Unwanted pregnancies and its determinants in Iran. J ReprodInfertil.2004;5(1):62-76.

[2] Dixit P , Ram F,KantDwivedi L. Determinants of unwanted pregnancies in India using matched case-control designs BMC Pregnancy Childbirth. 2012; 12: 84

[3] Larijani B, Zahedi F. Changing the parameters for abortion in Iran. Indian J MED Ethics 2006; 3 (1): 130-131

[4] Emily M Godfrey EM, Chin NP, Fielding SL, FiscellaK,Dozier A.Contraceptive methods and use by women aged 35 and over: A qualitative study of perspectives BMC Women's Health 2011, 11:5

[5] Upson K, Reed SD, Prager SW, Schiff MA. Factors associated with contraceptive nonuse among US women ages 35-44 years at risk of unwanted pregnancy. Contraception. 2010 May;81(5):427-34. Epub 2010 Jan 27.

[6] Finer LB, Henshaw SK. Disparities in rates of unintended pregnancy in the United States, 1994 and 2001. Perspect Sex Repro H 2006, 38 (2): 90-96

[7] Huber LR, Huber KR. Contraceptive Choices of Women 35-44 Years of Age: Findings from the Behavioral Risk Factor Surveillance System.*AnnEpidemiol* 2009, 19(1):823-833.

[8] ViegasOA, LeongWP, RatnamSS. Obstetric outcome with increasing maternal age. JBiosocSc 1994;26:261-267

[9] Ketting E: Contraceptive needs of women over35.*Maturitas* 1988, (Suppl 1):23-38

[10] Han, J., &Kamber, M. (2006). Data Mining: Concepts and Techniques (2nd Ed.). USA: Morgan Kaufmann Publishers

[11] Kotsiantis, S. B. (2007). Supervised machine learning: A review of classification techniques.Informatica, 31, 249-

[12] Zhou LF, Gao ES, Jin PH. Application of artificial neural networks to contraception study. eprodContracept. 1998 Jun; 9 (1): 3-10.

[13] Sadat-Hashemi SM. Kazemnejad A. Predicting the type of pregnancy using artificial neural network. Neural Comput&Applic (2005) 14: 198–202

[14] Biglarian A, Hajizadeh E, KazemnejadA., Zali MR. Application of Artificial Neural Network in Predicting the Survival Rate of Gastric Cancer Patients.Iranian J Publ Health 2011;40(2):80-86

[15] Tu, J. V. Advantages and disadvantages of using artificial neural networks versus logistic regression for predicting medical outcomes. *Journal of Clinical Epidemiology*1996;49(11), 1225-1231.

[16] Brunner Huber LR ,Huber KR. Contraceptive Choices of Women 35-44 Years of Age :Finding From the Behavioral Risk Factor Surveillance System. Ann Epidemiol. 2009 Nov;19(11):823-33. [17] Godfrey EM, Chin NP, Fielding SL, Fiscella K, Dozier A .Contraceptive methods and use by women aged 35 and over: A qualitative study of perspectives. BMC Women's Health 2011, 11:5. does: 10.1186/1472-6874-11-5

[18] Carr BR, Delconte A. Using a low-dose contraceptive in women 35 years of age and over: 20.6 [microgram estradiol/100 microgram levonorgestrel. Contraception 2002; 65:397-402.

[19] Bianco A, Stone J, Lapinski R, Berkowitz G, Berkowitz RL. Pregnancy outcome at age 40 and older.ObstetGynecol 1996;87:917-22.

[20] Fretts RC, Schmittdiel J, McLean FH, Usher RH, Goldman M. Increased maternal age and the.[risk of fetal death. N Engl MED 1995;333: 953-7.